

KJT Sensors - KJT-KG-Z-K1 Series

Speed sensor Supplies

KJT-KG-Z-K1



- Rot. monitoring
- M30 Sn10mm
- 6..150c/mn
- 12..48VDC
 - cable 2m

Technical parameter	
Range of product	OsiSense XS
Series name	Application
Sensor type	Speed Switch
Device application	Rotation monitoring
Sensor name	XSA
Sensor design	Cylindrical M30
Size	81 mm
Body type	Fixed
Detector flush mounting acceptance	Flush mountable
Material	Metal
Enclosure material	Nickel plated brass
Type of output signal	Discrete
Wiring technique	3-wire
[Sn] nominal sensing distance	10mm
Discrete output function	1NC
Output circuit type	DC
Discrete output type	PNP
Electrical connection	Cable
Cable length	2m
[Us] rated supply voltage	1248 V DC with reverse polarity protection
Switching capacity in mA	<= 200 mA with overload and short-circuit protection
IP degree of protection	IP67 conforming to IEC 60529
Wiring technique [Sn] nominal sensing distance Discrete output function Output circuit type Discrete output type Electrical connection Cable length [Us] rated supply voltage Switching capacity in mA	3-wire 10mm 1NC DC PNP Cable 2m 1248 V DC with reverse polarity protection <= 200 mA with overload and short-circuit protection



Thread type	M30 x 1.5
Detection face	Frontal
Front material	PPS
Adjustable frequency range	6…150 cyc/mn
Operating zone	0…8 mm
Differential travel	315% of Fr
Repeat accuracy	3% of Sr
Cable composition	3 x 0.34 mm ²
Wire insulation material	PvR
Status LED	Output state: 1 LED (red)
Supply voltage limits	10…58 V DC
Switching frequency	<= 100 Hz
Maximum voltage drop	<1.8 V (closed)
Current consumption	015 mA no-load
Run-up delay at power-up	9 s standard
Marking	CE
Threaded length	57MM
Height	30MM
Length	81MM
	CSA
Product certifications	UL
	CCC
Ambient air temperature for operation	-25…70 °C
Ambient air temperature for storage	-40…85 °C

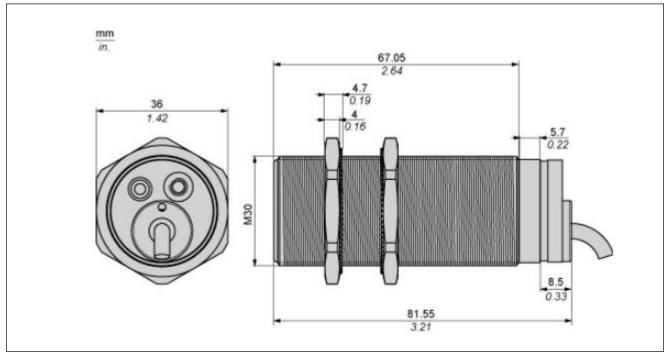
KJT Sensors - KJT-KG-Z-K1 Series

Proximity Sensor - AC Power Supplies

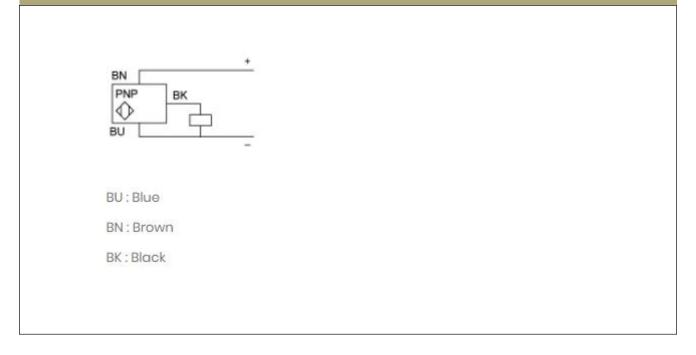
KJT-KG-Z-K1

Dimension drawing



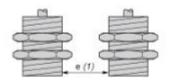


Connection diagram

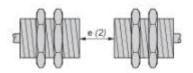




MOUNTING AND CLEARANCE



 $e(1) \ge 20 \text{ mm}/0.79 \text{ in}$



e (1) ≥ 20 mm/0.79 in e (2) ≥ 120 mm/4.72 in

(3)

e (1) ≥ 20 mm/0.79 in e (2) ≥ 120 mm/4.72 in e (3) ≥ 30 mm/1.18 in.